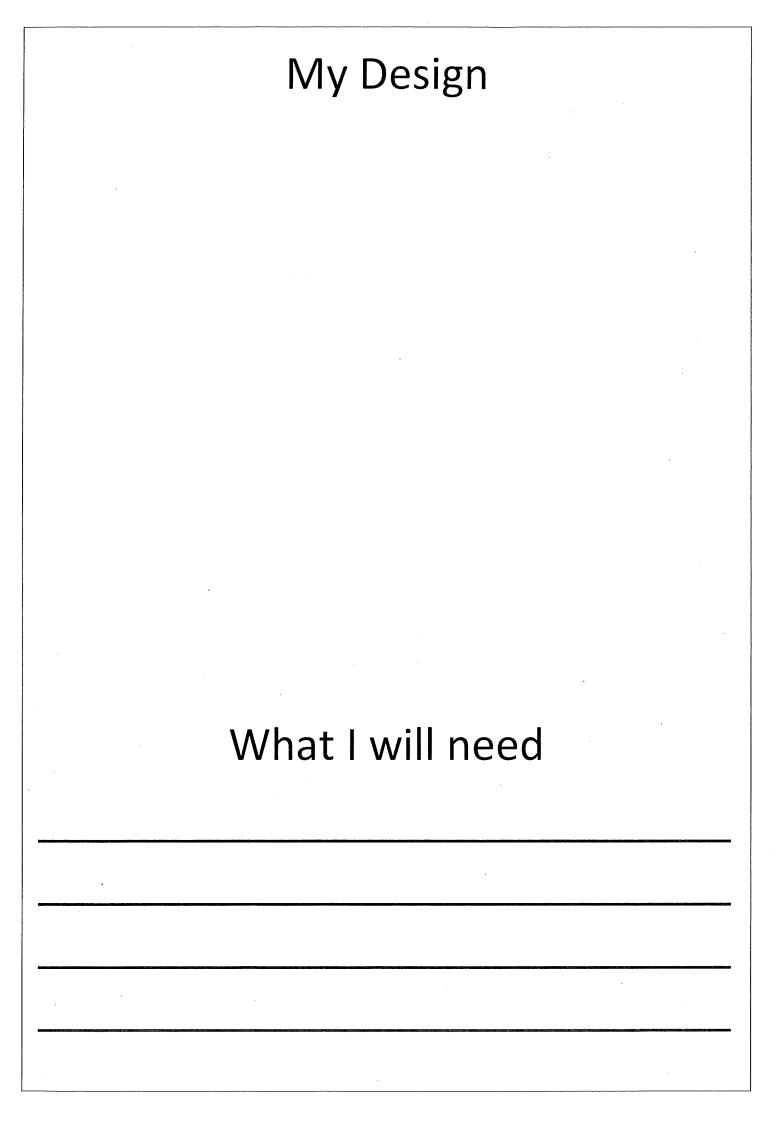

Create a vehicle for your soft toy (teddy)

- What types of vehicles can you think of? Plane, train, car, boat, helicopter, motorbike.
- First draw a picture of your design.
- Next decide what materials will you need? What things could you use from around the house? Boxes, plastic containers, paper plates, paint, glitter.
 - Then create your vehicle.
- Finally upload a picture of your teddy in their vehicle to Class Dojo.









Year 1 Wk 8 & 9

<u>Lesson objectives</u>: Create a landscape inspired by the sunset using warm colours (Red, orange, yellow) for the sunset and cool colours for the ocean. (Blue, purple, green)


Materials/Mediums: Lead pencil, any medium is suited for this project.

STEP 1. Draw a horizontal line roughly in the middle of the page.

STEP 2. Draw in a sun (semi-circle) on top of the line.

STEP 3. Use different patterns using warm colours for around the sun and cool coloured patterns for in the ocean going across the page (horizontally) HAVE FUN!

I Heart Art: January 2020 (iheartartte.blogspot.com)



If finished this activity already: Try this: Texture Hunt!

Lesson objectives: Go on a 'Texture HUNT' and try to find as many different textures in and around your house using crayons and then use the textured rubbings to try create a picture of something, ie a flower, your house etc.

Materíals/Medíums: Paper, crayons, textured surfaces (bríck wall, draín, tíles, leaves etc)

TIPS!

*Use the flat side of the crayon not the tip! *Overlap the different textures that you find *Press hard for a more noticeable texture

GOOD LUCK!

